

MANOJ ROYCHOWDHURY

ASSISTANT SUPERINTENDENT, BUSINESS SERVICES



AGENDA

- What are Unaudited Actuals?
- General Fund Ending Balance
- Variances from Estimated Actuals
- Financial Statistics
- Other Funds Ending Balances
- Next Steps



WHAT ARE UNAUDITED ACTUALS?

- Year-end financial documents required by the State
- Shows the picture on one specific day, June 30th.
 Actual revenues and expenditures
 Upon approval by the Board, will be submitted to external auditors for the annual audit

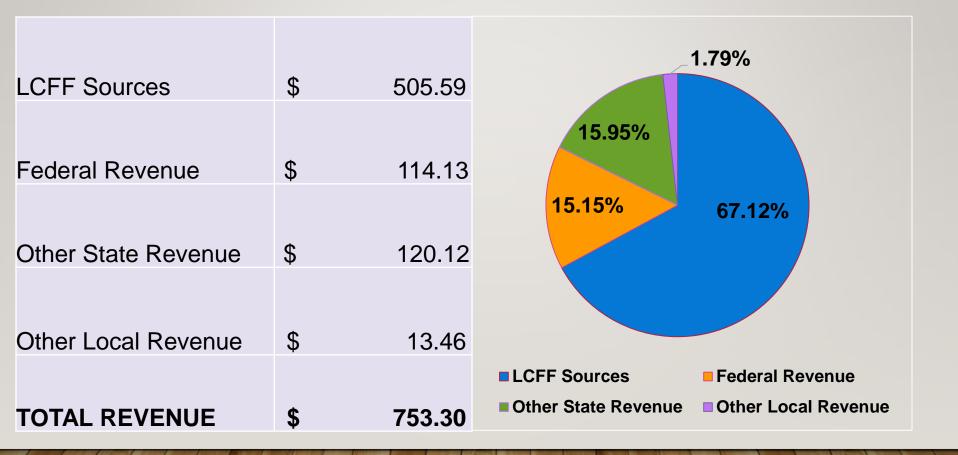


2020-21 GENERAL FUND SUMMARY (IN MILLIONS)

Beginning Fund Balance*\$130.72Total Revenues\$753.30Total Expenditures (including
Transfers)\$694.23Ending Fund Balance\$189.79Net Increase in Fund Balance\$59.07

* Includes restatement of \$(0.19) Million

2020-21 REVENUE SUMMARY (IN MILLIONS)



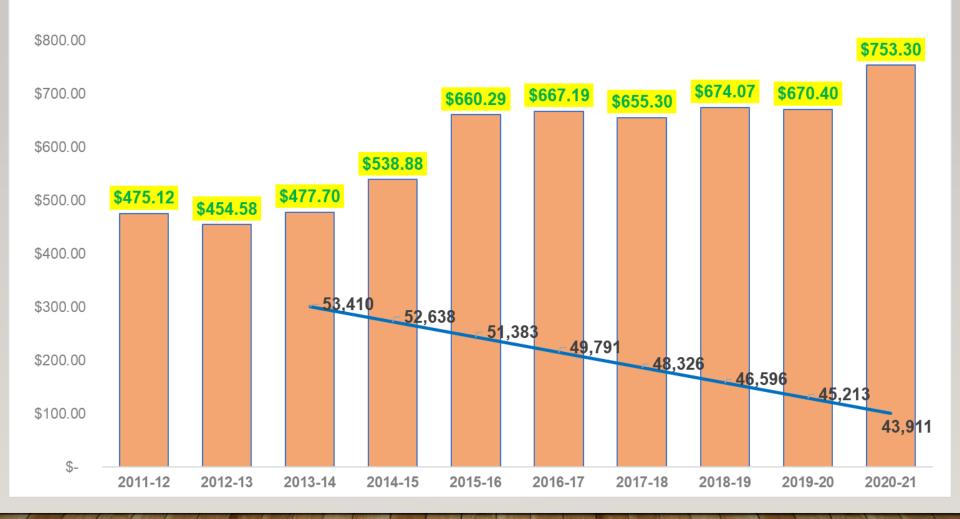
2020-21 REVENUE & VARIANCE (IN MILLIONS)

Estimated Actuals

Unaudited Actuals

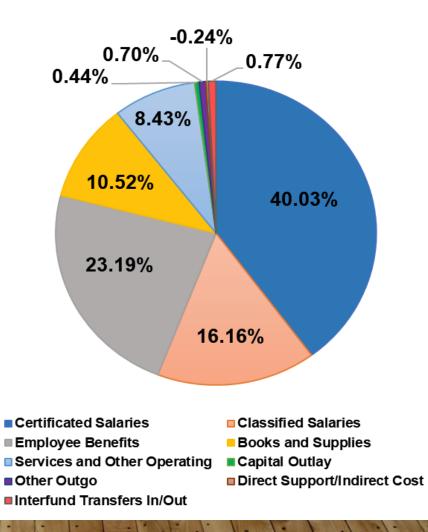
LCFF Sources	\$ 506.47	LCFF Sources	\$ 505.59
Federal Revenue	\$ 106.99	Federal Revenue	\$ 114.13
Other State Revenue	\$ 132.72	Other State Revenue	\$ 120.12
Other Local Revenue	\$ 12.80	Other Local Revenue	\$ 13.46
TOTAL REVENUE	\$ 758.98	TOTAL REVENUE	\$ 753.30

SAUSD REVENUES & ENROLLMENT (IN MILLIONS)



2020-21 EXPENDITURE SUMMARY (IN MILLIONS)

Certificated Salaries	\$ 277.88
Classified Salaries	\$ 112.17
Employee Benefits	\$ 160.98
Books and Supplies	\$ 73.03
Services and Other Operating	\$ 58.54
Capital Outlay	\$ 3.06
Other Outgo	\$ 4.85
Direct Support/Indirect Cost	\$ (1.64)
Expenditures	\$ 688.87
Interfund Transfers In/Out	\$ 5.36



Estimated Actuals

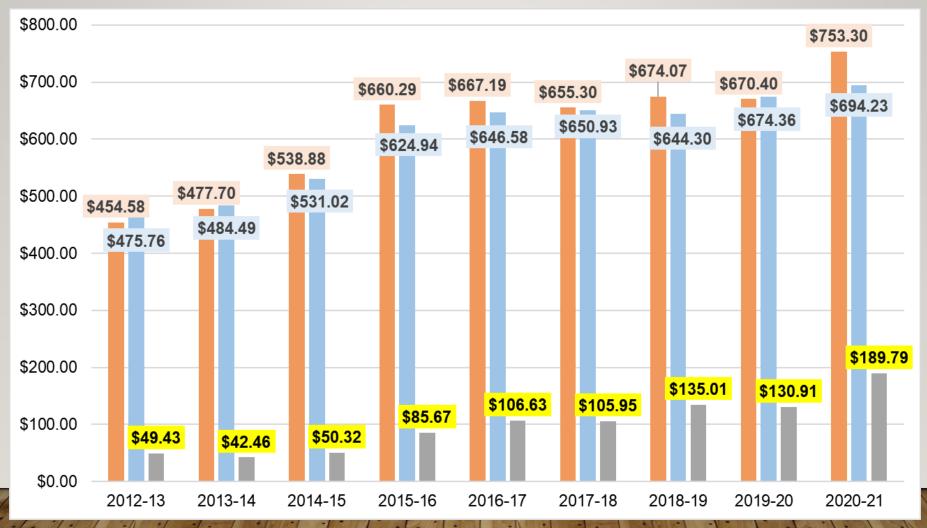
Unaudited Actuals

Certificated Salaries	\$ 270.09	Certificated Salaries	\$ 277.88
Classified Salaries	\$ 108.34	Classified Salaries	\$ 112.17
Employee Benefits	\$ 158.39	Employee Benefits	\$ 160.98
Books and Supplies	\$ 77.78	Books and Supplies	\$ 73.03
Services and Other Operating	\$ 71.43	Services and Other Operating	\$ 58.54
Capital Outlay	\$ 4.38	Capital Outlay	\$ 3.06
Other Outgo	\$ 5.16	Other Outgo	\$ 4.85
Direct Support/Indirect Cost	\$ (1.61)	Direct Support/Indirect Cost	\$ (1.64)
Expenditures	\$ 693.96	Expenditures	\$ 688.87
Interfund Transfers In/Out	\$ 5.23	Interfund Transfers In/Out	\$ 5.36

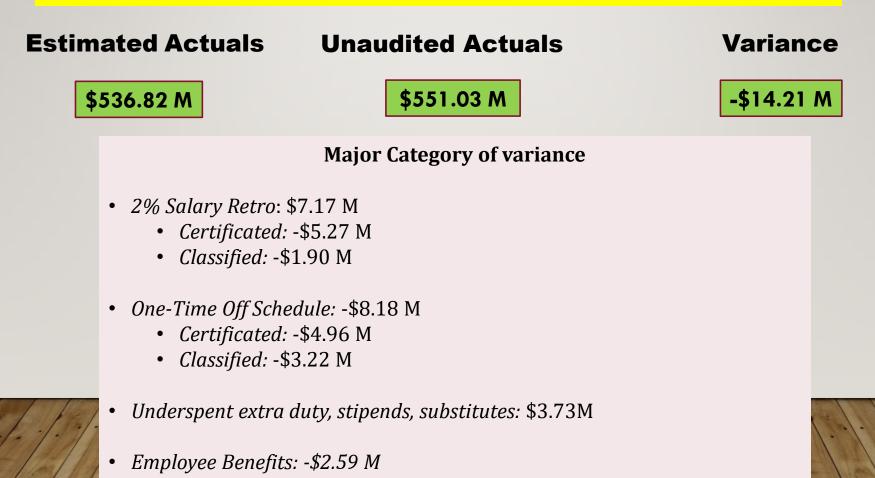
SAUSD EXPENDITURES & ENROLLMENT (IN MILLIONS)



SAUSD REVENUES, EXPENDITURES, AND ENDING FUND BALANCE (IN MILLIONS)



PERSONNEL EXPENDITURES



Books and Supplies



Services and Other Operating Expenditures

Estimated Actuals

Unaudited Actuals

\$71.43 M

\$58.54 M

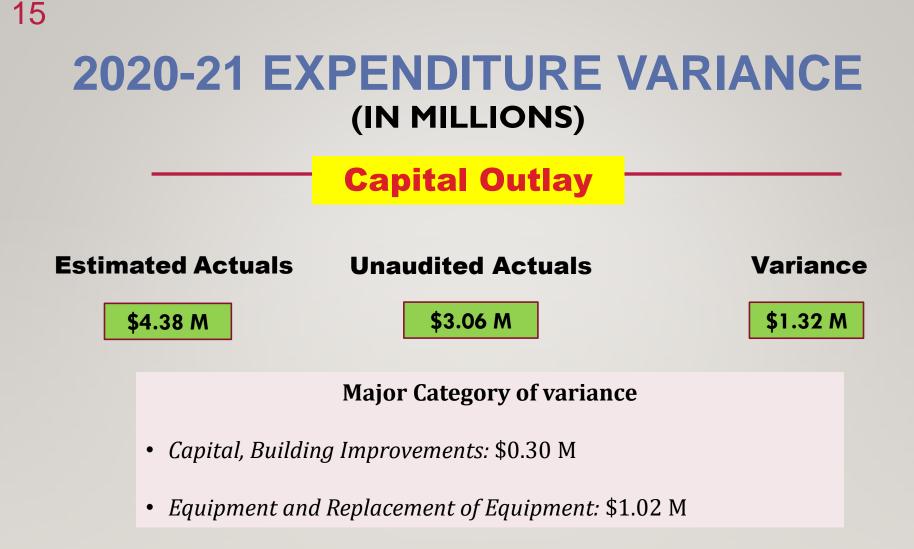
Variance

\$12.89 M

Major Category of variance

- Underspent Consultants: \$9.77 M
- Overspent on Property and Liability Insurance: -\$1.46 M
- Underspent on Utilities: \$0.71 M
- Underspent on Contracts & Services: \$3.22 M
- Underspent on Communications: \$0.54 M
- Underspent on Travel/Conference and Dues & Memberships: \$0.11M





COMPONENTS OF ENDING FUND BALANCE (IN MILLIONS)

COMPONENTS	
Revolving Cash	\$0.15
Stores	\$1.39
Prepaid Expenditures	\$0.09
Restricted Ending Balances	\$45.71
Stabilization Arrangements	\$0.00
Required Reserve for Economic Uncertainties	<u>\$13.88</u>
Subtotal	\$61.22
Other Assigned & Unassigned	<u>\$128.57</u>
Total Components	\$189.79

ASSIGNED/UNASSIGNED ENDING FUND BALANCE (IN MILLIONS)

ASSIGNED / UNASSIGNED COMPONENTS	
Special Education Early Intervention Preschool	\$3.99
PARS 2018	\$2.04
Godinez Rental Fees	\$0.09
Walker/Roosevelt Joint Use	\$0.20
Data Warehouse	\$0.14
Technology Refresh	\$0.43
Special Education out of state transportation liability	\$2.00
Unassigned	<u>\$119.68</u>
Total	\$128.57

18

ENDING FUND BALANCES – OTHER FUNDS

Fund	2020-21 Estimated Actuals	2020-21 Unaudited Actuals	Difference
Fund 09 – Charter School Fund	\$3,791,036	\$2,185,941	(\$1,605,096)
Fund 12 – Child Development	\$1,228,736	\$1,243,718	\$14,981
Fund 13 – Cafeteria	\$12,726,635	\$11,959,777	(\$766,858)
Fund 14 – Deferred Maintenance	\$2,258,594	\$3,006,933	\$748,339
Fund 17 - Special Reserve Fund for Other Than Capital Outlay Projects	\$1,237,445	\$1,230,352	(\$7,093)
Fund 20 – Special Reserve (Postemployment Benefits)	\$332,575	\$329,261	(\$3,313)
Fund 21 – Building	\$74,149,930	\$80,687,999	\$6,538,069
Fund 25 – Capital Facilities	\$24,947,261	\$31,100,335	\$6,153,074
Fund 35 – School Facilities	\$447,535	\$502,132	\$54,597
Fund 40 – Special Reserve/Capital Outlay	\$6,982,773	\$8,990,744	\$2,007,971
Fund 49 – Capital Projects	\$549,528	\$619,320	\$69,792
Fund 51 – Bond Interest & Redemption	\$34,434,876	\$41,324,820	\$6,889,944
Fund 56 – Debt Service	\$4,540,153	\$4,629,208	\$89,055
Fund 67 – Workers' Comp/Property & Liability	\$36,619,316	\$42,571,224	\$5,951,908
Fund 71 – Retiree Benefit Fund	\$40,013,534	\$38,596,110	(\$1,417,424)

ANALYSIS / PROJECTIONS

\$ Returned/ Not Utilized	
Programs	Amount (in millions)
Title I, Part A (85/15 rule => 85% of carryover to be obligated by September 30, 2021) TBD	\$9,748,031.69
Low Performing Students Block Grant	\$410,664.81
Head Start	\$117,285.06
Special Education	\$80,345.31
Migrant Education	\$67,283.93
CTE	\$27,526.54
ePrize	\$14,163.43

- Enrollment loss is higher than our Projected (budgeted) loss
- ➢ Attendance Rate is down in 2021-22

NEXT STEPS

> 2021-22 First Interim Budget Update

December 2021

- > 2022-23 Governor's Proposed Budget
 January 2022
- > 2021-22 Second Interim Budget Update

March 2022

- > 2022-23 Governor's May Revise
 May 2022
- SAUSD 2022-23 Budget Update
 - *May/June 2022*

2020-21 UNAUDITED ACTUALS

QUESTIONS?